#### Specification sheet



# **VEGAVIB 61**

## Transistor (NPN/PNP)

# Vibrating level switch for granulated bulk solids



#### **Application area**

VEGAVIB 61 is used as a level switch in granular and coarse-grained bulk solids. The VEGAVIB 61 detects reliably and accurately when the min. or max. level is reached. The smooth surface of the vibrating rod, without corners and edges, avoids jamming of the bulk solid and is easy to clean.

#### Your benefit

- Minimum time and cost expenditure due to simple setup without medium
- Reliable function due to product-independent switching point
- Low maintenance costs

## **Function**

The vibrating rod of VEGAVIB 61 is energized by a piezo drive to vibrate at its resonance frequency. If the medium covers the vibrating rod, the amplitude is damped. The electronics detects this change and converts it into a switching command. A reliable function in granulated bulk solids is ensured by the ideal rod design.

#### **Technical data**

Process pressure -1 ... +16 bar/-100 ... +1600 kPa

(-14.5 ... +232 psig)

 $\begin{array}{ll} {\mbox{Process temperature}} & -50\; ...\; +250\; {\mbox{°C (-58}\; ...}\; +482\; {\mbox{°F})} \\ {\mbox{Density}} & > 0.02\; {\mbox{g/cm}^3} \; (0.0007\; {\mbox{lbs/in}^3}) \\ \end{array}$ 

Ambient temperature on

the housing

-40 ... +80 °C (-40 ... +176 °F)

Storage and transport

temperature

-40 ... +80 °C (-40 ... +176 °F)

Hysteresis approx. 2 mm (0.08 in) with vertical instal-

lation

Process fitting Threads from G1, 1 NPT, flanges from

DN 32, 11/2", hygienic fittings

Operating voltage 10 ... 55 V DC Power consumption max. 0.5 W

Switching delay When being covered: 0.5 s, when being

uncovered 1 s

SIL qualification Optionally up to SIL2

#### **Materials**

The wetted parts of the instrument are made of stainless steel 316L. The supplied process seal is made of Klingersil C-4400. You will find a complete overview of the available materials and seals in the "configurator" on our homepage at <a href="https://www.vega.com/configurator">www.vega.com/configurator</a>.

### **Housing versions**

The housings are available in plastic, stainless steel or Aluminium. They are available with protection ratings up to IP 67.

## **Electronics versions**

The instruments are available in different electronics versions. Apart from the versions with transistor output, contactless electronic switch and relay output, a two-wire version for connection to a signal conditioning instrument and a NAMUR version are also available.

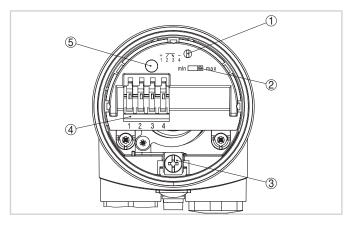
## Approvals

The instruments are suitable for use in hazardous areas and are approved, for example, according to ATEX, FM, CSA and IEC. You can find detailed information on the existing approvals in the "configurator" on our homepage at <a href="https://www.vega.com/configurator">www.vega.com/configurator</a>.



#### Operation

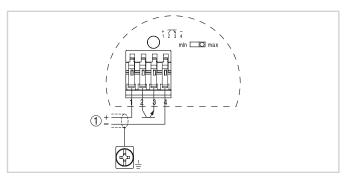
The mode and sensitivity of the level switch can be adjusted on the electronics module. A signal lamp shows the switching status of the instrument.



Electronics and connection compartment - transistor output

- 1 Potentiometer for switching point adaptation
- 2 DIL switch for mode adjustment
- 3 Ground terminal
- 4 Connection terminals
- 5 Control lamp

#### **Electrical connection**

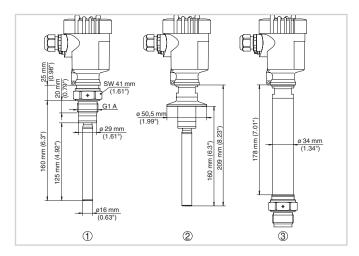


Wiring plan

1 Voltage supply

You can find details on electrical connection in the instrument operating instructions on our homepage at <a href="https://www.vega.com/downloads">www.vega.com/downloads</a>.

#### **Dimensions**



- 1 Threaded version G1
- 2 Clamp version
- 3 Temperature adapter

#### Information

You can find further information on the VEGA product line on our homepage www.vega.com.

In the download section under <a href="www.vega.com/downloads">www.vega.com/downloads</a> you'll find free operating instructions, product information, brochures, approval documents, instrument drawings and much, much more.

## Instrument selection

With the "Finder" at <a href="www.vega.com/finder">www.vega.com/finder</a> and "VEGA Tools" you can select the most suitable measuring principle for your application. You can find detailed information on the instrument versions in the "Configurator" at <a href="www.vega.com/configurator">www.vega.com/configurator</a> and "VEGA Tools".

## Contact

You can find the VEGA agency serving your area on our homepage www.vega.com.