Specification sheet

VEGAWAVE 61

NAMUR

Vibrating level switch for powders



Application area

The VEGAWAVE 61 is a level switch for universal use in powders and fine-grained bulk solids. The VEGAWAVE 61 detects reliably and robust the min. or max. level. The tuning fork is ideal for use either in adhesive and abrasive products as well as in bulk solids with very low density.

Your benefit

- Minimum time and cost expenditure thanks to simple setup without medium
- Reliable function due to product-independent switching point
- · Low maintenance costs thanks to robust design

Function

With the VEGAWAVE 61 series, the tuning fork is used as sensor element. If the medium covers the tuning fork, the amplitude is damped. The electronics detects this damping and converts it into a switching command.



Technical data

Process pressure -1 ... +25 bar/-100 ... +2500 kPa

(-14.5 ... +363 psig)

 $\begin{array}{ll} \mbox{Process temperature} & -50 \ldots +250 \mbox{ °C } (-58 \ldots +482 \mbox{ °F}) \\ \mbox{Density} & > 0.008 \mbox{ g/cm}^3 \left(0.0003 \mbox{ lbs/in}^3\right) \end{array}$

Ambient temperature on

the housing

-40 ... +80 °C (-40 ... +176 °F)

Storage and transport

temperature

-40 ... +80 °C (-40 ... +176 °F)

Hysteresis approx. 2 mm (0.08 in) with vertical instal-

lation

Process fitting Thread from G1½, 1½ NPT, flanges from

DN 50, 21

Operating voltage for connection to an amplifier according to

NAMUR IEC 60947-5-6, approx. 8.2 V

Off-load voltage U_0 approx. 8.2 V Short-circuit current I_U approx. 8.2 mA

Switching delay When being covered: 0.5 s, when being

uncovered 1 s

SIL qualification Optionally up to SIL2

Materials

The wetted parts of the instrument are made of stainless steel 316L. The supplied process seal is made of Klingersil C-4400.

You will find a complete overview of the available materials and seals in the "configurator" on our homepage at www.vega.com/configurator.

Housing versions

The housings are available in plastic, stainless steel or Aluminium. They are available with protection ratings up to IP 67.

Electronics versions

The instruments are available in different electronics versions. Apart from the versions with transistor output, contactless electronic switch and relay output, a two-wire version for connection to a signal conditioning instrument and a NAMUR version are also available.

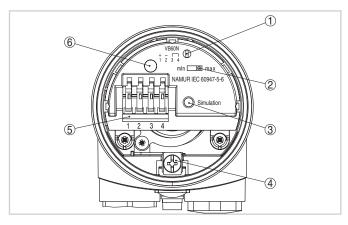
Approvals

The instruments are suitable for use in hazardous areas and are approved, for example, according to ATEX, FM, CSA and IEC. You can find detailed information on the existing approvals in the "configurator" on our homepage at www.vega.com/configurator.



Operation

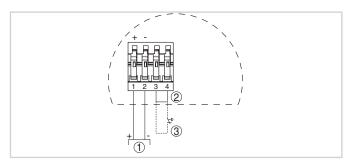
The mode and sensitivity of the level switch can be adjusted on the electronics module. A signal lamp shows the switching status of the instrument.



Electronics and connection compartment - NAMUR output

- 1 Potentiometer for switching point adaptation
- 2 DIL switch for characteristics reversal
- 3 Simulation key
- 4 Ground terminal
- 5 Connection terminals
- 6 Control lamp

Electrical connection

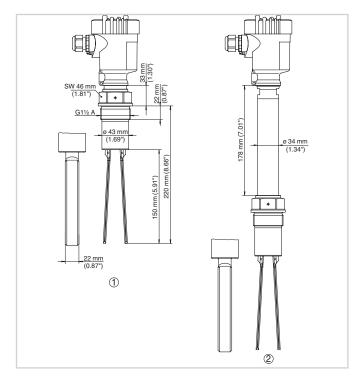


Wiring plan

- 1 NAMUR amplifier
- 2 Bridge
- 3 External simulation key

You can find details on electrical connection in the instrument operating instructions on our homepage at www.vega.com/downloads.

Dimensions



- 1 Threaded version G11/2
- 2 Threaded version G11/2 up to 250 °C

Information

You can find further information on the VEGA product line on our homepage www.vega.com.

In the download section under www.vega.com/downloads you'll find free operating instructions, product information, brochures, approval documents, instrument drawings and much, much more.

Instrument selection

With the "Finder" at www.vega.com/finder and "VEGA Tools" you can select the most suitable measuring principle for your application. You can find detailed information on the instrument versions in the "Configurator" at www.vega.com/configurator and "VEGA Tools".

Contact

You can find the VEGA agency serving your area on our homepage www.vega.com.